2023 Q4 SUMMA CANISTER REPORT COMMERCE CITY NORTH DENVER COMMUNITY AIR MONITORING NETWORK COMMERCE CITY, COLORADO

Prepared For:

MONTROSE AIR QUALITY SERVICES

> **Suncor Energy (U.S.A.) Inc.** 5801 Brighton Boulevard Commerce City, CO 80022

Prepared By:

Montrose Air Quality Services, LLC 990 W 43rd Avenue Denver, CO 80211

Document Number: Report Period: Report Date: 085AA-022555-RT- 638 November 2, 2023 (Q4, 2023) January 15, 2024





TABLE OF CONTENTS

SECTION	PAGE
EXECUTIVE SUMMARY	3
1.0 INTRODUCTION	
1.1 Air Monitoring Site Description	4
2.0 METHODS	8
2.1 Air Sampling Methods	8
2.2 Screening Health Risk Assessment Methods	9
3.0 RESULTS	11
3.1 Summary of Air Sampling Results	11
3.2 Screening Health Risk Assessment Results	14
3.3 Uncertainty Evaluation	18
4.0 PROGRAM CHANGES	18
LIST OF APPENDICES	

А	SAMPLE CHAIN OF CUSTODIES
<i>/ \</i>	

B AIR SAMPLING RESULTS AND SCREENING RISK ASSESSMENT

LIST OF TABLES

1-1	CCND MONITORS AND SUMMA CANISTER SAMPLING LOCATIONS7
1-2	SUMMA CANISTER REFERENCE LOCATIONS
1-3	SELECTED COMPOUNDS MEASURED IN SUMMA CANISTERS9
1-4	NOVEMBER 2, 2023 (Q4) PLANNED AIR SAMPLE DETECTION SUMMARY – CCND MONITORING LOCATIONS (ALL RESULTS IN PARTS PER BILLION BY VOLUME)12
1-5	NOVEMBER 2, 2023 (Q4) PLANNED AIR SAMPLE DETECTION SUMMARY – REFERENCE LOCATIONS (ALL RESULTS IN PARTS PER BILLION BY VOLUME)13
1-6	NOVEMBER 2, 2023 (Q4) CCND SUMMA CANISTER SCREENING RISK ANALYSIS: COMPOUND-SPECIFIC HAZARD QUOTIENTS FOR PLANNED AIR SAMPLES – CCND MONITORING SITES
1-7	NOVEMBER 2, 2023 (Q4) CCND SUMMA CANISTER SCREENING RISK ANALYSIS: COMPOUND-SPECIFIC HAZARD QUOTIENTS FOR PLANNED AIR SAMPLES – REFERENCE SITES
LIS	T OF FIGURES
1-1	MAP OF TEN CCND MONITOR LOCATIONS5
1-2	MAP OF TWO NON-CCND COMMUNITY MONITORING (URBAN AND RURAL BACKGROUND) SITES: E470/I25 (JUNC) AND BRIGHTON FIRE DEPARTMENT (BFD6
FIG	URE 1-3 NOVEMBER 2, 2023 (Q4) - HAZARD INDEX BY AIR SAMPLING LOCATION FOR ALL PLANNED AIR SAMPLES

EXECUTIVE SUMMARY

In response to feedback received by Suncor Energy (U.S.A.) Inc. (Suncor) through community engagement conducted in the fall of 2020, Suncor voluntarily committed to developing a continuous, near real-time air monitoring program to gain insight into air quality for neighborhoods in the vicinity of the Suncor refinery in Commerce City, Colorado. Montrose Environmental Group - Air Quality Services, LLC (Montrose) was contracted by Suncor to deploy, operate, and maintain the network in the Commerce City and North Denver (CCND) neighborhoods. Air monitoring was accomplished through three separate technical approaches: (1) continuous, near real-time monitoring for the following analytes: carbon monoxide (CO), sulfur dioxide (SO₂), hydrogen sulfide (H₂S), nitrogen oxide or nitric oxide (NO), nitrogen dioxide (NO₂), particulate matter (PM_{2.5}), and total volatile organic compounds (VOCs); (2) periodic collection and laboratory analysis for the presence of specific VOCs from 6-liter evacuated stainless steel ("Summa") canisters; and (3) periodic real-time air monitoring throughout entire neighborhoods using a mobile monitoring van to detect presence of specific VOCs. An "analyte" is a material that a measuring device is designed to detect and measure. It may be a chemical gas, an airborne particle, or other type of material. This report details approach number two, the periodic collection and laboratory analysis of Summa canister air samples and a screening health risk analysis. Continuous, near real-time air monitoring and mobile monitoring van data are presented in separate reports.

Planned air samples were collected during the fourth quarter of 2023. A total of 12 planned air samples (1-hour) were collected by field technicians. Ten samples were collected from locations within the CCND neighborhoods; an additional two samples were collected from non-CCND community monitoring reference sites (urban and rural background) that were chosen for the sampling campaign. All air samples were collected using Summa canisters and sent to an accredited laboratory for analysis of a broad suite of VOCs in accordance with the United States Environmental Protection Agency (USEPA) methods TO-15 and TO-14A.

Health scientists from CTEH, LLC (CTEH[®]) (a subsidiary company of Montrose) performed a screening-level human health risk assessment based on the data collected by Montrose. A screening-level assessment uses the most health-conservative assumptions about exposure and chemical toxicity. This risk assessment was conducted to determine whether measured concentrations of individual or cumulative (combined risk) VOCs could potentially cause acute (short-term) adverse health effects. The health risk calculations described in this report were performed per federal and state guidance. The risk assessment resulted in the following overall findings:

- All measured individual and cumulative air concentrations of VOCs in planned air samples collected on November 2, 2023, at CCND and reference locations were below their respective acute health-based reference levels.
- All measured concentrations of VOCs are likely to be without an appreciable risk of adverse acute health effects, even for sensitive sub-populations.

1.0 INTRODUCTION

In response to feedback received by Suncor Energy (U.S.A.) Inc. (Suncor) through community engagement conducted in the fall of 2020, Suncor voluntarily committed to developing a continuous, near real-time air monitoring program to gain insight into air guality for neighborhoods in the vicinity of the Suncor refinery in Commerce City, Colorado. Montrose Environmental Group - Air Quality Services, LLC (Montrose) was contracted by Suncor to deploy, operate, and maintain the network in the Commerce City and North Denver (CCND) neighborhoods. Air monitoring was accomplished through three separate technical approaches: (1) continuous, near real-time monitoring for the following analytes: carbon monoxide (CO), sulfur dioxide (SO₂), hydrogen sulfide (H₂S), nitrogen dioxide (NO₂), particulate matter (PM_{2.5}), and total volatile organic compounds (VOCs); (2) periodic collection and laboratory analysis for the presence of specific VOCs from Summa canisters; and (3) periodic real-time air monitoring throughout neighborhoods using a mobile monitoring van to detect presence of specific VOCs. An "analyte" is a material that a measuring device is designed to detect and measure. It may be a chemical gas, an airborne particle, or other type of material. This report details approach number two (Summa canister sampling and analysis). The continuous near real-time air monitoring and mobile monitoring van data are presented in separate reports. Air monitoring, sampling, and analysis from all three approaches were conducted in accordance with the Quality Assurance Project Plan (QAPP) and are available online at www.ccnd-air.com/documents.

1.1 Air Monitoring Site Description

Ten Summa canister samples were collected from the CCND neighborhoods within a three-mile radius of the refinery operations. The monitor locations are shown in Figure 1-1 and described in Table 1-1; they were selected based on the following criteria:

- Historical wind pattern data
- Proximity to the refinery and non-refinery sources
- Existing infrastructure, as well as site access and safety
- Community feedback

An additional two planned air samples were collected at non-CCND community monitoring sites (reference locations), in both urban and rural locations (Figure 1-2 and Table 1-2). These locations were at the E470-I25 Junction (JUNC) and the Brighton Fire Department (BFD). The JUNC and BFD monitoring locations were chosen as rural background locations about 13 miles north of the CCND network¹.

¹ The reference sampling site, CAMP (CDPHE air monitoring station), was removed this quarter due to the closure of the state air monitoring station. The closure took place due to the large homeless encampment surrounding the air monitoring station, which is located in downtown Denver. A new location will be chosen, prior to Q1 2024.

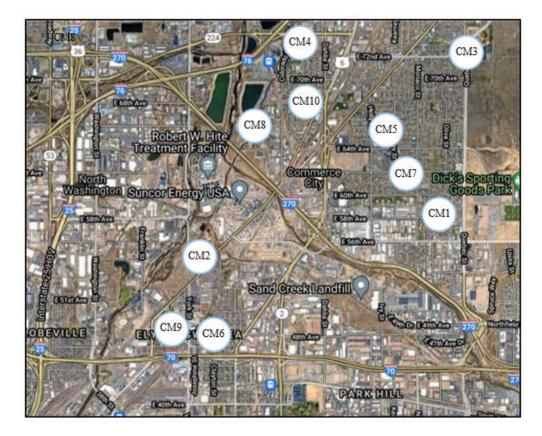
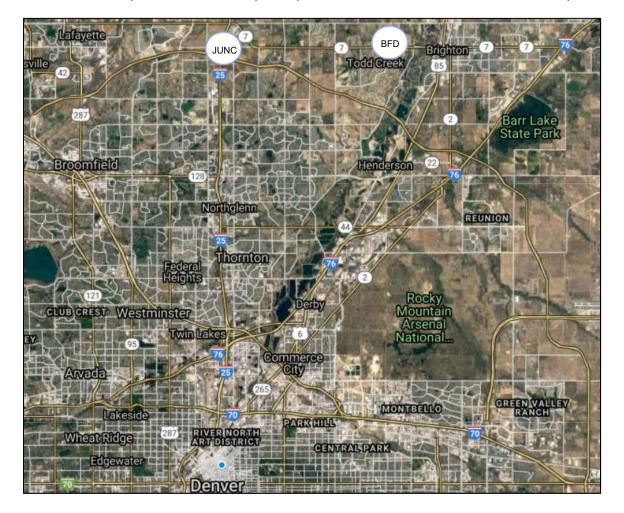


FIGURE 1-1 MAP OF TEN CCND MONITOR LOCATIONS

FIGURE 1-2

MAP OF TWO NON-CCND COMMUNITY MONITORING (URBAN AND RURAL BACKGROUND) SITES: E470/I25 (JUNC) AND BRIGHTON FIRE DEPARTMENT (BFD



Loootion ID	Secondary ID	CDS Coordinates	Distance from Refinery Center	Groop Streets
Location ID	Secondary ID	GPS Coordinates	(miles)	Cross Streets
CM1	Rose Hill Elementary School	39.80164, -104.90882	2.0	E. 58 th Ave. & Oneida St., Commerce City
CM2	Suncor Refinery Business Center	39.79623, -104.95727	0.70	Brighton Blvd. & York St., Commerce City
CM3	Adams City High School	39.82736, -104.90193	2.9	E. 72 nd Ave. & Quebec Pkwy, Commerce City
CM4	Adams City Middle School	39.82893, -104.93499	1.9	Birch St. & E. 72 nd Ave., Commerce City
CM5	Central Elementary School	39.81457, -104.91928	1.7	Holly St. & E. 64 th Ave., Commerce City
CM6	Focus Points Family Resource Center	39.78436, -104.95663	1.4	Columbine St. & 48 th Ave., Denver
CM7	Kearney Middle School	39.80888, -104.91545	1.7	E. 62 nd Ave. & Kearney St., Commerce City
CM8	Monroe	39.8156, -104.94503	0.85	Monroe St. & E. 64 th Ave., Denver
CM9	48 th and Race	39.78455, -104.96264	1.7	East 48 th Ave. & Race St., Denver
CM10	Alsup Elementary School	39.82026, -104.93663	1.3	East 68 th Ave. & Birch St., Commerce City

TABLE 1-1 CCND MONITORS AND SUMMA CANISTER SAMPLING LOCATIONS

Location ID	Secondary ID	GPS Coordinates	Distance from Refinery Center (miles)	Cross Streets
JUNC ²	E470/I25	39.98614, -104.98468	12.8	E. 160 th & Washington St., Thornton
BFD	Brighton	39.98512, -104.86665	13.1	Havana St. & Havana Way, Brighton

TABLE 1-2 SUMMA CANISTER REFERENCE LOCATIONS

2.0 METHODS

2.1 Air Sampling Methods

Planned air samples were collected during the fourth quarter of 2023 on November 2,2023. Entech Instruments Silonite[™] CS1200E Passive Canister Samplers connected to 6-liter chemically inert stainless steel ("Summa") canisters were used to collect samples over a 1-hour period. The Summa canisters were cleaned and blanked for use according to laboratory standard operating procedures. Planned air samples were collected by a field technician by manually opening and closing the Summa canister's regulator valve during a time when real-time instruments indicated total VOC concentrations to be less than the 1-ppm trigger level. All sampling and quality assurance procedures were performed by Montrose. All Summa canister field sampling followed the Standard Operating Procedure (SOP) provided in the QAPP.

The canister samples were shipped to Enthalpy Analytical in Durham, North Carolina. The United States Environmental Protection Agency (USEPA) Compendium Method TO-14A "Determination of Volatile Organic Compounds (VOCs) in Ambient Air using Specially Prepared Canisters with Subsequent Analysis by Gas Chromatography" and TO-15 entitled "Determination of Volatile Organic Compounds (VOCs) in Air Collected in Specially Prepared Canisters and Analyzed by Gas Chromatography/Mass Spectrometry (GC/MS)" were followed for both sampling and analysis methodology. A total of 59 analytes were selected for analysis in this assessment, based on the typical suite of compounds monitored for in urban and industrial areas, accounting for laboratory analysis capabilities (Table 1-3).

Ethylene	Isopentane	3-Methylpentane	3-Methylheptane	2,4- Dimethylpentane
Acetylene	1-Pentene	1-Hexene	Nonane	2,3-
Ethane	Pentane	1,3-Butadiene	3-Ethyltoluene	Dimethylpentane 1,2,3- Trimethylbenzene
Propylene	lsoprene	Heptane	2-Ethyltoluene	1,3,5- Trimethylbenzene
Propane	Trans-2-Pentene	2-Methylhexane	Decane	2,2,4- Trimethylpentane
Isobutane	Cis-2-Pentene	Toluene	Ethylbenzene	Tetrachloroethene
1-Butene	2,2- Dimethylbutane	3-Methylhexane	m-Diethylbenzene	1,2,4- Trimethylbenzene
Butane	Cyclopentane	Methylcyclohexane	p-Diethylbenzene	Methylcyclopentane
Trans-2-Butene	Cyclohexane	Hexane	Undecane	2,3,4- Trimethylpentane
Cis-2-Butene	2-Methylpentane	2-Methylheptane	Dodecane	2,3-Dimethylbutane
m-/p-Xylenes	o-Xylene	4-Ethyltoluene	Benzene	Carbon disulfide
n-Octane	lsopropylbenzene	n-Propylbenzene	Naphthalene	

TABLE 1-3 SELECTED COMPOUNDS MEASURED IN SUMMA CANISTERS

2.2 Screening Health Risk Assessment Methods

CTEH[®] conducted a screening-level public health risk assessment, consistent with federal and state risk assessment guidelines, to determine whether exposure to the detected concentrations of individual or cumulative (combined) analytes in the air could potentially pose acute (short-term) health impacts. A tiered approach to the risk assessment was used. This approach involves one or more iterative steps (or tiers) being performed in which health risks are calculated and evaluated multiple times. In most cases, risk assessors cannot know exactly the level of chemical exposure experienced by individuals or communities. Therefore, the first tier involves use of exposure assumptions that are health-conservative. This means that data reflecting maximum exposure potential are plugged into the risk calculations. These are worst-case scenarios that typically represent exposure conditions higher than would be reasonably expected. Such calculations are very simple and assume a person is constantly exposed to the highest measured chemical level. If the resulting risk values indicate the lack of likely adverse health effects under these worst-case conditions, then the risk assessment is complete. However, if the risk values suggest a potential for adverse health effects, then a second tier of risk calculations are performed, but this time using more detailed assumptions about exposure that are still simple

representations of the real world but are more realistic than the first tier worst-case assumptions. Each successive tier represents a more complete characterization of exposure variability and/or uncertainty that requires a corresponding increase in calculation complexity and scientific level of effort.

The first tier of this risk assessment process is called a screening-level risk assessment. The conservative assumptions used for this level of risk calculation typically represent exposure conditions higher than would be reasonably expected. As such, an exceedance of an acceptable risk level (defined below) does not necessarily indicate that adverse health effects are likely. The Agency for Toxic Substances and Disease Registry (ATSDR) states, "when health assessors find exposures higher than the MRLs (ATSDR's specific health-based reference levels), it means that they may want to look more closely at a site"³. In other words, screening-level findings of an estimated exposure to a VOC being higher than a health-based reference level do NOT indicate an actual likelihood of adverse effects but do indicate a need to move to a second tier of analysis and refine the risk assessment process with more realistic detail to determine if an actual risk exists that needs to be mitigated.

The screening-level risk assessment reported here includes calculated risks from exposure to individually measured chemicals as well as exposure to all measured chemicals at once (cumulative). For individual chemicals, an acute health risk value was calculated as the exposure concentration (EC) divided by the chemical-specific federal or state established acute Reference Levels (RL) (Equation 1). The result is referred to as the hazard quotient (HQ). Estimates of EC were derived from the 1-hour average concentrations of each analyte. Using the average for the EC conservatively assumes that a hypothetical maximally exposed individual occupies the sampling location area and breathes the 1-hour detected concentration continuously for an hour up to multiple days (an acute exposure). The RLs used to calculate the HQs are previously established exposure levels below which no adverse effect in humans is expected. If available, RLs adopted by the Colorado Department of Public Health and Environment (CDPHE) were selected for use within this assessment and include ATSDR acute minimum risk levels (MRL), California EPA Office of Environmental Health Hazard Assessment (OEHHA) acute risk levels, and Texas Commission on Environmental Quality (TCEQ) acute exposure screening levels (acute ESL) or Reference Value (ReVs)⁴. If the analyte was not listed by CDPHE, CTEH[®] followed a federal and state recommended hierarchy for selection of health-based reference levels⁵.

Acute HQs were calculated as follows:

Eq. 1 – Hazard Quotient (HQ) Equation

HQ = EC/RL

Where:

HQ= Hazard Quotient

EC= 1-hour average air concentration

RL= Acute Health-based Reference Level (ATSDR, Cal EPA OEHHA, and TCEQ)

³https://www.atsdr.cdc.gov/minimalrisklevels/#:~:text=The%20ATSDR%2C%20in%20response%20to,minimal%20risk%20levels%2 0(MRLs).

⁴ https://drive.google.com/file/d/1P2KEvu0MFiyzQAOQtjQUclqR-WGh1bEX/view

⁵ https://www.epa.gov/sites/default/files/2015-11/documents/hhmemo.pdf

Health risks from potential cumulative exposures to all detected analytes were calculated by adding together each individual analyte's HQ calculated for a given sampling location. This sum of all the individual HQs is called a Hazard Index (HI). Adding together all the HQs is also a very health-conservative approach because it assumes that all the measured analytes exert an adverse effect on the body in a similar manner, which is rarely the case.

An HQ or HI of less than or equal to one is an indication that the estimated exposure is likely to be without an appreciable risk of adverse health effects, even for sensitive sub-populations. The potential for adverse health effects increases as HQ or HI increase above one, but it is not known by how much. HQ or HI values of greater than one would prompt a second-tier risk assessment beyond the screening-level assessment.

According to the USEPA and ATSDR, the federal agencies that establish these reference levels, these values "are set below levels that, based on current information, might cause adverse health effects in the people most sensitive." This is because RLs are based on observed toxicity in human or animal studies with an added safety factor to account for uncertainties in the toxicity data. For example, ATSDR identified the lowest observed adverse effect level (LOAEL) for acute exposure to benzene as 10,200 parts per billion (ppb), based on a study of mice exposed six hours per day for six days. ATSDR then applied a combined safety factor of 300 to derive the final RL to account for several uncertainties, including differences between mice and humans and for sensitive individuals. Therefore, it is scientifically incorrect to assume that all real-world exposures to a chemical at levels higher than a RL will likely result in an adverse effect.

The USEPA also has established values for use in emergency situations, termed Acute Exposure Guideline Levels (AEGLs). Unlike health-based reference levels that can be thousands of times below exposure levels where adverse effects are observed, AEGL values are levels at which different acute adverse health effects may be anticipated to occur. According to USEPA, "AEGL-1 represent exposure levels that could produce mild and progressively increasing but transient and non-disabling odor, taste, and sensory irritation or certain asymptomatic, non-sensory effects. With increasing airborne concentration above each AEGL, there is a progressive increase in the likelihood of occurrence and the severity of effects described for each corresponding AEGL [i.e., AEGL-2 or AEGL-3]." The AEGL-1 60-minute value, if available for the applicable compound, was provided for comparison purposes because it is more precautionary (than AEGL-2 or AEGL-3) as the AEGL-1 level reflects potential health impacts that are reversible upon cessation of exposure.

3.0 RESULTS

3.1 Summary of Air Sampling Results

A total of 12, one-hour planned air samples were collected during the fourth quarter of 2023. Ten samples were collected from CCND sampling locations and two were collected from reference locations. Summary details are presented in Tables 1-4 and 1-5, and additional details are available in Appendix A and Appendix B.

TABLE 1-4

NOVEMBER 2, 2023 (Q4) PLANNED AIR SAMPLE DETECTION SUMMARY – CCND MONITORING LOCATIONS (ALL RESULTS IN PARTS PER BILLION BY VOLUME)

Compound Name	Cas No	# Samples	# Detections	Range of Detections (ppb)
1-Butene	106-98-9	10	10	0.0580 - 0.5300
1-Hexene	592-41-6	10	0	< 0.0370 - < 0.0430
1-Pentene	109-67-1	10	5	0.0770 - 0.3100
1,2,3-Trimethylbenzene	526-73-8	10	2	0.1100 - 0.2200
1,2,4-Trimethylbenzene	95-63-6	10	10	0.0650 - 0.2100
1,3-Butadiene	106-99-0	10	10	0.0330 - 0.2500
1,3-Diethylbenzene	141-93-5	10	2	0.0730 - 0.1800
1,3,5-Trimethylbenzene	108-67-8	10	5	0.0370 - 0.0710
1,4-Diethylbenzene	105-05-5	10	2	0.1000 - 0.2400
2-Ethyltoluene	611-14-3	10	1	0.1800
2-Methylheptane	592-27-8	10	5	0.0420 - 0.1500
2-Methylhexane	591-76-4	10	9	0.0890 - 0.4600
2-Methylpentane	107-83-5	10	10	0.2600 - 2.3000
2,2-Dimethylbutane	75-83-2	10	6	0.0600 - 0.2500
2,2,4-Trimethylpentane	540-84-1	10	10	0.1100 - 0.3200
2,3-Dimethylbutane	79-29-8	10	5	0.1500 - 0.5700
2,3-Dimethylpentane	565-59-3	10	8	0.0740 - 0.2600
2,3,4-Trimethylpentane	565-75-3	10	2	0.0740 - 0.0780
2,4-Dimethylpentane	108-08-7	10	6	0.1600 - 0.2400
3-Ethyltoluene	620-14-4	10	3	0.0630 - 0.1900
3-Methylheptane	589-81-1	10	9	0.0610 - 0.1300
3-Methylhexane	589-34-4	10	10	0.1500 - 0.5200
3-Methylpentane	96-14-0	10	10	0.1800 - 1.4000
4-Ethyltoluene	622-96-8	10	2	0.0630 - 0.0700
Acetylene	74-86-2	10	10	1.0000 - 2.4000
Benzene	71-43-2	10	10	0.3100 - 0.8700
Butane	106-97-8	10	10	1.3000 - 29.0000
Carbon disulfide	75-15-0	10	5	0.0300 - 0.1100
Cis-2-Butene	590-18-1	10	4	0.1100 - 1.0000
Cis-2-Pentene	627-20-3	10	4	0.0510 - 0.3200
Cyclohexane	110-82-7	10	10	0.0750 - 0.6800
Cyclopentane	287-92-3	10	3	0.2200 - 0.5400
Decane	124-18-5	10	5	0.0640 - 0.6900
Dodecane	112-40-3	10	2	0.1400 - 0.3900
Ethane	74-84-0	10	10	12.0000 - 29.0000
Ethylbenzene	100-41-4	10	10	0.0850 - 0.2400
Ethylene	74-85-1	10	10	2.3000 - 4.5000
Heptane	142-82-5	10	10	0.1300 - 0.5600
Hexane	110-54-3	10	10	0.3900 - 2.4000
Isobutane	75-28-5	10	10	0.6200 - 13.0000
Isopentane	78-78-4	10	10	0.8100 - 15.0000
Isoprene	78-79-5	10	3	0.0520 - 0.4300
Isopropylbenzene	98-82-8	10	0	< 0.0290 - < 0.0330
m,p-Xylenes	179601-2	10	10	0.2500 - 0.7700
Methylcyclohexane	108-87-2	10	9	0.0710 - 0.3700
Methylcyclopentane	96-37-7	10	10	0.1700 - 1.0000
n-Octane	111-65-9	10	8	0.0600 - 0.1800
Naphthalene	91-20-3	10	0	< 0.0470 - < 0.0550
Nonane	111-84-2	10	4	0.0710-0.1600
o-Xylene	95-47-6	10	10	0.0940 - 0.2700
Pentane	109-66-0	10	10	0.7800 - 8.5000
Propane	74-98-6	10	10	2.5000 - 36.0000
Propylbenzene	103-65-1	10	3	0.0320 - 0.0450
Propylene	115-07-1	10	10	0.3400 - 1.4000
Tetrachloroethene	127-18-4	10	5	0.0350 - 0.3700
Toluene	108-88-3	10	10	0.6500 - 1.7000
Trans-2-Butene	624-64-6	10	4	0.0940 - 1.2000
		10	6	0.0460 - 0.6300
Trans-2-Pentene	646-04-8	10	0	0.0400 - 0.0300

Laboratory non-detections are reported as less than ("<") the method detection limit.

TABLE 1-5

NOVEMBER 2, 2023 (Q4) PLANNED AIR SAMPLE DETECTION SUMMARY – REFERENCE LOCATIONS (ALL RESULTS IN PARTS PER BILLION BY VOLUME)

Compound Name	Cas No	# Samples		Range of Detections (ppb)
1-Butene	106-98-9	2	2	0.0640 - 0.0910
1-Hexene	592-41-6	2	0	< 0.0370 - < 0.0460
L-Pentene	109-67-1	2	1	0.0680
.,2,3-Trimethylbenzene	526-73-8	2	0	< 0.0350 - < 0.0430
.,2,4-Trimethylbenzene	95-63-6	2	2	0.0980 - 0.1400
L,3-Butadiene	106-99-0	2	2	0.0710 - 0.0850
.,3-Diethylbenzene	141-93-5	2	1	0.8700
,3,5-Trimethylbenzene	108-67-8	2	1	0.0400
1,4-Diethylbenzene	105-05-5	2	1	0.0720
2-Ethyltoluene	611-14-3	2	0	< 0.0370 - < 0.0450
-Methylheptane	592-27-8	2	1	0.0760
2-Methylhexane	591-76-4	2	2	0.1400 - 0.2200
2-Methylpentane	107-83-5	2	2	0.3900 - 0.6500
2,2-Dimethylbutane	75-83-2	2	1	0.0810
2,2,4-Trimethylpentane	540-84-1	2	2	0.1300 - 0.1900
2,3-Dimethylbutane	79-29-8	2	1	0.1300
2,3-Dimethylpentane	565-59-3	2	2	0.0800 - 0.1300
2,3,4-Trimethylpentane	565-75-3	2	0	< 0.0380 - < 0.0470
,4-Dimethylpentane	108-08-7	2	2	0.1600 - 0.2600
-Ethyltoluene	620 14 4	2	0	< 0.0370 - < 0.0450
3-Methylheptane	589-81-1	2	2	0.0520 - 0.1200
-Methylhexane	589-34-4	2	2	0.2400 - 0.3400
-Methylpentane	96-14-0	2	2	0.2200 - 0.3900
I-Ethyltoluene	622-96-8	2	1	0.0510
Acetylene	74-86-2	2	2	1.1000 - 1.6000
Benzene	71-43-2	2	2	0.3900 - 0.4700
Butane	106-97-8	2	2	2.2000 - 5.2000
arbon disulfide	75-15-0	2	0	< 0.0290 - < 0.0350
is-2-Butene	590-18-1	2	1	0.0740
Cis-2-Pentene	627-20-3	2	0	< 0.0360 - < 0.0440
	110-82-7	2	2	0.1200 - 0.1900
Cyclohexane		2	0	
Cyclopentane	287-92-3			< 0.0360 - < 0.0440
)ecane	124-18-5	2	1	0.0540
Oodecane	112-40-3	2	1	0.1200
thane	74-84-0	2	2	17.0000 - 27.0000
thylbenzene	100-41-4	2	2	0.1000 - 0.2000
Ethylene	74-85-1	2	2	2.3000 - 2.8000
leptane	142-82-5	2	2	0.2100 - 0.3300
lexane	110-54-3	2	2	0.5200 - 0.9400
sobutane	75-28-5	2	2	0.8700 - 2.3000
sopentane	78-78-4	2	2	1.2000 - 4.0000
soprene	78-79-5	2	0	< 0.0380 - < 0.0470
sopropylbenzene	98-82-8	2	0	< 0.0290 - < 0.0350
n,p-Xylenes	179601-2	2	2	0.3200 - 0.5300
Nethylcyclohexane	108-87-2	2	2	0.1100 - 0.2000
Nethylcyclopentane	96-37-7	2	2	0.2300 - 0.3800
-Octane	111-65-9	2	1	0.0940
laphthalene	91-20-3	2	0	< 0.0480 - < 0.0580
lonane	111-84-2	2	1	0.0720
-Xylene	95-47-6	2	2	0.1200 - 0.2100
Pentane	109-66-0	2	2	1.0000 - 2.1000
ropane	74-98-6	2	2	3.9000 - 7.7000
ropylbenzene	103-65-1	2	1	0.0380
ropylene	115-07-1	2	2	0.4400 - 0.4700
etrachloroethene	127-18-4	2	1	0.1100
oluene	108-88-3	2	2	0.8400 - 1.6000
Trans-2-Butene	624-64-6	2	1	0.0720
Frans-2-Pentene	646-04-8	2	1	0.0910
Undecane	1120-21-4	2	2	0.0940 - 0.1500

Laboratory non-detections are reported as less than ("<") the method detection limit.

3.2 Screening Health Risk Assessment Results

The purpose of this screening health risk assessment was to determine whether exposure to the concentrations of individual or cumulative VOCs could potentially pose acute (short-term) health hazards. Acute health risks were estimated for each location for each substance both individually and combined. According to USEPA guidelines (USEPA 1989, 2004), a HQ or HI less than or equal to one indicates that exposures are likely to be without any appreciable risk of adverse acute health effects, even for sensitive subpopulations. The calculated acute HQ and HI are summarized in Table 1-6, Table 1-7 and Figure 1-3 and all data are presented in Appendix B. In general, the air sampling data and health risk assessment indicate:

- All measured individual and cumulative air concentrations of detected VOCs in the planned air samples taken on November 2, 2023, at CCND sampling locations were below their respective acute health-based reference levels.
 - Table 1-6 shows all HQs for individual VOCs to be well below one. An HQ of less than one indicates unlikely risk of acute adverse health effects from that VOC.
 - Cumulative health risks (as indicated by HI) for all VOCs are shown in Figure 1-3. The calculated HI for all sampled sites were well below one, indicating unlikely risk of acute adverse health effects from cumulative exposure to measured analytes.
- All measured individual and combined air concentrations of detected VOCs in the planned air samples taken on November 2, 2023, at the two additional reference sample locations were below their respective acute health-based reference levels (Table 1-7, Figure 1-3).
- These risk results for samples taken from both CCND and reference locations indicate the measured concentrations are likely to be without an appreciable risk of adverse acute health effects, even for sensitive sub-populations.

TABLE 1-6

NOVEMBER 2, 2023 (Q4) CCND SUMMA CANISTER SCREENING RISK ANALYSIS: COMPOUND-SPECIFIC HAZARD QUOTIENTS FOR PLANNED AIR SAMPLES - CCND MONITORING SITES

	н							Hazard (Hazard Quotient					
		min Value	Health Based Reference		CM1-Rose	CM2 - Suncor RBC	CM3 - Adams High School	CM4 - Adams Middle School	CM5 - Central	CM6 - Focus	CM7 - Kearney	CMB - Monroe	CM9 - 48th and Race	CM10 - Alsup Elementary School
Compound Name L-Butene	Cas No 106-98-9	(ppb) NR	Level (ppb) 27,000	Source TCEQ Short-Term AMCV	0.0000	0.0000	0.0000	0.0000	0.0000	0.0000	0.0000	0.0000	0.0000	0.0000
L-Hexene	592-41-6	NR	500	TCEQ Short-Term AMCV	0.0001	0.0001	0.0001	0.0001	0.0001	0.0001	0.0001	0.0001	0.0001	0.0001
-Pentene	109-67-1	NR	12.000	TCEO Short-Term AMCV	0.0000	0.0000	0.0001	0.0001	0.0000	0.0001	0.0000	0.0000	0.0001	0.0000
L,2,3-Trimethylbenzene	526-73-8	140.000	3.000	TCEQ Short-Term AMCV	0.0000	0.0000	0.0000	0.0000	0.0000	0.0000	0.0000	0.0000	0.0000	0.0001
	95-63-6	140,000	3,000	TCEQ Short-Term AMCV	0.0000	0.0000	0.0000	0.0000	0.0001	0.0000	0.0000	0.0001	0.0000	0.0001
L,2,4-Trimethylbenzene	106-99-0	670.000	298	OEHHA Acute REL	0.0003	0.0001	0.0003	0.0003	0.0003	0.0003	0.0002	0.0007	0.0004	0.0001
1,3-Butadiene	106-99-0	NR	450	TCEQ Short-Term AMCV	0.0003	0.0001	0.0001	0.0001	0.0001	0.0002	0.0001	0.0001	0.0004	0.0004
1,3-Diethylbenzene 1,3,5-Trimethylbenzene	108-67-8	140,000	3,000	TCEQ Short-Term AMCV	0.0001	0.0000	0.0001	0.0001	0.0000	0.0002	0.0000	0.0000	0.0001	0.0004
1,4-Diethylbenzene	105-05-5	NR.	450	TCEQ Short-Term AMCV	0.0000	0.0000	0.0001	0.0002	0.0001	0.0001	0.0001	0.0001	0.0001	0.0005
	611-14-3	NR	250	TCEQ Short-Term AMCV	0.0001	0.0001	0.0001	0.0002	0.0002	0.0001	0.0002	0.0001	0.0002	0.0007
2-Ethyltoluene 2-Methylheptane	592-27-8	NR	4,100	TCEQ Short-Term AMCV	0.0000	0.0000	0.0000	0.0000	0.0000	0.0001	0.0000	0.0000	0.0000	0.0000
CONTRACTOR OF A	592-27-6	NR	8,300	TCEQ Short-Term AMCV	0.0000	0.0000	0.0000	0.0000	0.0000	0.0000	0.0000	0.0001	0.0000	0.0001
2-Methylhexane	107-83-5	NR.	5,400	TCEQ Short-Term AMCV	0.0001	0.0000	0.0001	0.0001	0.0001	0.0001	0.0001	0.0004	0.0000	2000.0
2-Methylpentane					0.0001	0.0000				0.0001	0.0001			
2,2-Dimethylbutane	75-83-2	NR	5,400	TCEQ Short-Term AMCV			0.0000	0.0000	0.0000			0.0000	0.0000	0.0000
2,2,4-Trimethylpentane	540-84-1	NR	4,100	TCEQ Short-Term AMCV	0.0001	0.0000	0.0001	0.0000	0.0000	0.0000	0.0000	0.0001	0,0000	0.0001
2,3-Dimethylbutane	79-29-8	NR	5,400	TCEQ Short-Term AMCV	0.0000	0.0000	0.0000	0.0000	0.0000	0.0000	0.0000	0.0001	0.0000	0.0000
2,3-Dimethylpentane	565-59-3	NR.	8,300	TCEQ Short-Term AMCV	0.0000	0.0000	0.0000	0.0000	0.0000	0.0000	0.0000	0.0000	0.0000	0.0000
2,3,4-Trimethylpentane	565-75-3	NR	4,100	TCEQ Short-Term AMCV	0.0000	0.0000	0.0000	0.0000	0.0000	0.0000	0.0000	0.0000	0.0000	0.0000
2,4-Dimethylpentane	108-08-7	NR	8,300	TCEQ Short-Term AMCV	0.0000	0.0000	0.0000	0.0000	0.0000	0.0000	0.0000	0.0000	0,0000	0.0000
3-Ethyltoluene	620-14-4	NR	250	TCEQ Short-Term AMCV	0.0002	0.0002	0.0002	0.0002	E000.0	0.0001	0.0002	0.0003	0,0002	8000.0
3-Methylheptane	589-81-1	NR.	4,100	TCEQ Short-Term AMCV	0.0000	0.0000	0.0000	0.0000	0.0000	0.0000	0.0000	0.0000	0.0000	0.0000
3-Methylhexane	589-34-4	NR.	8,300	TCEQ Short-Term AMCV	0.0000	0.0000	0.0000	0.000	0.0000	0.0000	0.0000	0.0001	D.0000	0.0001
3-Methylpentane	96-14-0	NR	5,400	TCEQ Short-Term AMCV	0.0000	0.0001	0.0000	0.0001	0.0001	0.0000	0.0000	0.0003	D,0000	0.0001
4-Ethyltoluene	622-96-8	NR	250	TCEQ Short-Term AMCV	0.0002	0.0002	0.0002	0.0002	0.0002	0.0002	0.0002	0.0003	0.0002	0.0003
Acetylene	74-86-2	NR	25,000	TCEQ Short-Term AMCV	0.0001	0.0000	0.0000	0.0001	0.0000	0.0001	0.0000	0.0001	0.0001	0.0001
Benzene	71-43-2	52,000	9	ATSDR Acute MRL	0.0400	0.0489	0.0500	0.0656	0.0567	0.0444	0.0344	0.0967	0.0411	0.0933
Butane	106-97-B	5,500,000	92,000	TCEQ Short-Term AMCV	0.0000	0.0000	0.0000	0.0001	0.0000	0.0000	0.0000	0.0003	0.0000	0.0002
Carbon disulfide	75-15-0	13,000	1,990	OEHHA Acute REL	0.0000	0.0000	0.0000	0.0000	0.0000	0.0000	0.0000	0.0001	0.0000	0.0000
Cis-2-Butene	590-18-1	NR	15,000	TCEQ Short-Term AMCV	0.0000	0.0000	0.0000	0.0000	0.0000	0.000	0.0000	0.0001	0.0000	0.0000
Cis-2-Pentene	627-20-3	NR	12,000	TCEQ Short-Term AMCV	0.0000	0.00D0	0.0000	0.0000	0.0000	0.0000	0.0000	0.0000	0.0000	0.0000
Cyclohexane	110-82-7	NR.	1,000	TCEQ Short-Term AMCV	0.0001	0.0001	0.0001	0.0002	0.0002	0.0001	0.0001	0.0007	0.0001	0.0005
Cyclopentane	287-92-3	NR	5,900	TCEQ Short-Term AMCV	0.0000	0.0000	0.0000	0.0000	0.0000	0.0000	0.0000	0.0001	0.0000	0.0000
Decane	124-18-5	NR	1,000	TCEQ Short-Term AMCV	0.0000	0.0000	0.0000	0.0001	0.0000	0.0007	0.0001	0.0001	D.0000	0.0001
Dodecane	112-40-3	NR	1,720	CDPHE Acute	0.0000	0.0000	0.0000	0.0001	0.0000	0.000	0.0000	0.0000	0.0000	0.0002
Ethane	74-84-0	NR:	NA	NA	NA	NA	NA	NA	NA.	NA	NA	NA	NA	NA
Ethylbenzene	100-41-4	33,000	5,000	ATSDR Acute MRL	0.0000	0.0000	0.0000	0.0000	0.0000	0.0000	0.0000	0.0000	0.0000	0.0000
Ethylene	74-85-1	NR	500,000	TCEQ Short-Term AMCV	0.0000	0.0000	0.0000	0.0000	0.0000	0.0000	0.0000	0.0000	0.0000	0.0000
Heptane	142-82-5	NR	8,300	TCEQ Short-Term AMCV	0.0000	0.0000	0.0000	0.0000	0.0000	0.0000	0.0000	0.0001	0.0000	0.0001
Hexane	110-54-3	NR.	5,400	TCEQ Short-Term AMCV	.0.0001	0.0001	0.0001	0.0002	0.0002	0.0001	0.0001	0.0004	0.0001	0.0003
sobutane	75-28-5	NR	33,000	TCEQ Short-Term AMCV	0.0000	0.0000	0.0000	0.0001	0.0000	0.0000	0.0000	0.0004	0.0000	0.0002
sopentane	78-78-4	NR	68,000	TCEQ Short-Term AMCV	0.0000	0.0000	0.0000	0.0001	0.0000	0.0000	0.0000	\$000.0	0.0000	0.0001
Isoprene	78-79-5	NR	1,400	TCEQ Short-Term AMCV	0.0000	0.0000	0.0000	0.0000	0.0000	0.0003	0.0000	0.0000	0.0000	0.0000
Isopropylbenzene	98-82-8	50,000	510	TCEQ Short-Term AMCV	0.0001	0.0001	0.0001	0.0001	0.0001	0.0001	0.0001	0.0001	0.0001	0.0001
n,p-Xylenes	179601-23-1	130,000	2,000	ATSDR Acute MRL	0.0002	0.0002	0.0002	0.0002	E000.0	0.0001	0.0001	0.0004	0.0001	0.0004
Methylcyclohexane	108-87-2	NR	4,000	TCEQ Short-Term AMCV	0.0000	0.0000	0.0000	0.0000	0.0001	0.0000	0.0000	0.0001	0.0000	0.0001
Wethylcyclopentane	96-37-7	NR	750	TCEQ Short-Term AMCV	0.0003	6.0003	0.0003	0.0005	0.0006	0.0003	0.0003	0.0013	0.0002	0.0009
n-Octane	111-65-9	NR	4,100	TCEQ Short-Term AMCV	0.0000	0.0000	0.0000	0.0000	0.0000	0.0000	0.0000	0.0000	0.0000	0.0000
Vaphthalene	91-20-3	NR	95	TCEQ Short-Term AMCV	0.0005	0.0005	0.0005	0.0005	0.0006	0.0005	0.0005	0.0005	0.0005	0.0005
Vonane	111-84-2	NR	3,000	TCEQ Short-Term AMCV	0.0000	0.0000	0.0000	0.0000	0.0000	0.0000	0.0000	0.0000	0.0000	0.0001
o-Xylene	95-47-6	130,000	1,700	ATSDR Acute MRL	0.0001	0.0001	0.0001	0.0001	0.0001	0.0001	0.0001	0.0001	0.0001	0.0002
Pentane	109-66-0	NR	68,000	TCEQ Short-Term AMCV	0.0000	0.0000	0.0000	0.0000	0.0000	0.0000	0.0000	0.0001	0.0000	0.0001
Propane	74-98-6	5,500,000		NA	NA	NA	NA	NA	NA	NA	NA	NA	NA	NA
Propylbenzene	103-65-1	NR	510	TCEQ Short-Term AMCV	0.0001	0.0001	0.0001	0.0001	0.0001	0.0001	0.0001	0.0001	0.0001	0.0001
Propylene	115-07-1	NR	NA	NA	NA	NA	NA	NA	NA	NA	NA	NA	NA	NA
Fropylene Fetrachloroethene	127-18-4	35.000	6	ATSDR Acute MRL	0.0617	0.0070	0.0058	0.0065	0.0065	0.0057	0.0065	0.0057	0.0062	0.0060
					0.0017	0.0005	0.0058	0.0006	0.0005	0.0004	0.0004	0.0009	0.0003	0.0000
foluene	108-88-3	67,000	2,000	ATSDR Acute MRL	0.0000	0.0005	0.0004	0.0006		0.0004	0.0004			0.0009
Trans-2-Butene	624-64-6	NR	15,000	TCEQ Short-Term AMCV					0.0000			0.0001	0.0000	
Frans-2-Pentene	646-04-8	NR	12,000	TCEQ Short-Term AMCV	0.0000	0.0000	0.0000	0.0000	0.0000	0.0000	0.0000	0.0001	0.0000	0.0000
Indecane	1120-21-4	NR	550	TCEQ Short-Term AMCV	0.0001	0.0001	0.0001	0.0002	0.0001	0.0001	0.0001	0.0001	0.0001	0.0004
				Hazard Index	0.1053	0.0596	0.0594	0.0774	0.0683	0.0547	0.0445	0.1118	0.0507	0.1095

NA = Not Available NA = According to EPA, AEGL is "Not Recommended due to insufficient data" $\ensuremath{\mathsf{NR}}$

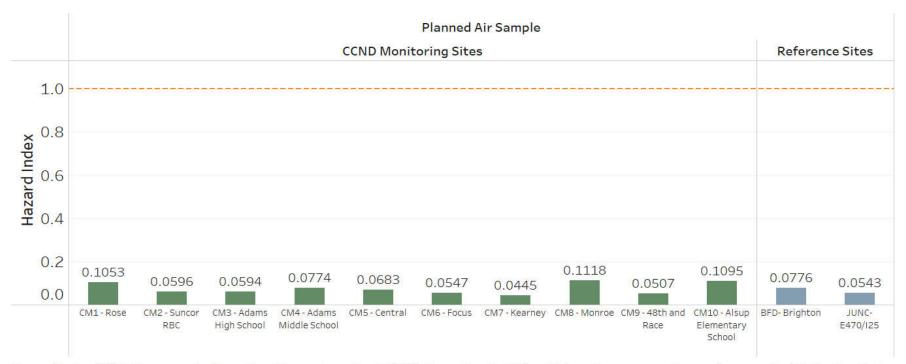
TABLE 1-7

NOVEMBER 2, 2023 (Q4) CCND SUMMA CANISTER SCREENING RISK ANALYSIS: COMPOUND-SPECIFIC HAZARD QUOTIENTS FOR PLANNED AIR SAMPLES – **REFERENCE SITES**

					Hazard	Quotient	
		min Value	Health Based Reference		BFD- Brighton	JUNC- E470/125	
Compound Name	Cas No	(ppb)	Level (ppb)	Source	0.0000	0.0000	
1-Butene	106-98-9	NR	27,000	TCEQ Short-Term AMCV	0.0000	0.0000	
1-Hexene	592-41-6	NR	500	TCEQ Short-Term AMCV	0.0001	0.0001	
1-Pentene	109-67-1	NR	12,000	TCEQ Short-Term AMCV	0.0000	0.0000	
1,2,3-Trimethylbenzene	526-73-8	140,000	3,000	TCEQ Short-Term AMCV	0.0000	0.0000	
1,2,4-Trimethylbenzene	95-63-6	140,000	3,000	TCEQ Short-Term AMCV	0.0000	0.0000	
1,3-Butadiene	106-99-0	670,000	298	OEHHA Acute REL	0.0002	0.0003	
1,3-Diethylbenzene	141-93-5	NR	450	TCEQ Short-Term AMCV	0.0019	0.0001	
1,3,5-Trimethylbenzene	108-67-8	140,000	3,000	TCEQ Short-Term AMCV	0.0000	0.0000	
1,4-Diethylbenzene	105-05-5	NR	450	TCEQ Short-Term AMCV	0.0002	0.0001	
2-Ethyltoluene	611-14-3	NR	250	TCEQ Short-Term AMCV	0.0001	0.0002	
2-Methylheptane	592-27-8	NR	4,100	TCEQ Short-Term AMCV	0.0000	0.0000	
2-Methylhexane	591-76-4	NR	8,300	TCEQ Short-Term AMCV	0.0000	0.0000	
2-Methylpentane	107-83-5	NR	5,400	TCEQ Short-Term AMCV	0.0001	0.0001	
2,2-Dimethylbutane	75-83-2	NR	5,400	TCEQ Short-Term AMCV	0.0000	0.0000	
2,2,4-Trimethylpentane	540-84-1	NR	4,100	TCEQ Short-Term AMCV	0.0000	0.0000	
2,3-Dimethylbutane	79-29-8	NR	5,400	TCEQ Short-Term AMCV	0.0000	0.0000	
2,3-Dimethylpentane	565-59-3	NR	8,300	TCEQ Short-Term AMCV	0.0000	0.0000	
2,3,4-Trimethylpentane	565-75-3	NR	4,100	TCEQ Short-Term AMCV	0.0000	0.0000	
2,3,4-Trimethylpentane 2,4-Dimethylpentane	108-08-7	NR	4,100	TCEQ Short-Term AMCV	0.0000	0.0000	
the second s	108-08-7 620-14-4	NR	250		0.0001	0.0000	
3-Ethyltoluene				TCEQ Short-Term AMCV			
3-Methylheptane	589-8 <mark>1</mark> -1	NR	4,100	TCEQ Short-Term AMCV	0.0000	0.0000	
3-Methylhexane	589-34-4	NR	8,300	TCEQ Short-Term AMCV	0.0000	0.0000	
3-Methylpentane	96-14-0	NR	5,400	TCEQ Short-Term AMCV	0.0001	0.0000	
4-Ethyltoluene	622-96-8	NR	250	TCEQ Short-Term AMCV	0.0002	0.0002	
Acetylene	74-86-2	NR	25,000	TCEQ Short-Term AMCV	0.0001	0.0000	
Benzene	71-43-2	52,000	9	ATSDR Acute MRL	0.0522	0.0433	
Butane	106-97-8	5,500,000	92,000	TCEQ Short-Term AMCV	0.0001	0.0000	
Carbon disulfide	75-15-0	13,000	1,990	OEHHA Acute REL	0.0000	0.0000	
lis-2-Butene	590-18-1	NR	15,000	TCEQ Short-Term AMCV	0.0000	0.0000	
Cis-2-Pentene	627-20-3	NR	12,000	TCEQ Short-Term AMCV	0.0000	0.0000	
Cyclohexane	110-82-7	NR	1.000	TCEQ Short-Term AMCV	0.0002	0.0001	
Cyclopentane	287-92-3	NR	5,900	TCEQ Short-Term AMCV	0.0000	0.0000	
Decane	124-18-5	NR	1,000	TCEQ Short-Term AMCV	0.0001	0.0000	
Dodecane	112-40-3	NR	1,720	CDPHE Acute	0.0001	0.0000	
Ethane	74-84-0	NR	NA	NA	NA	NA	
Ethylbenzene	100-41-4	33,000	5,000	ATSDR Acute MRL	0.0000	0.0000	
	74-85-1	NR			0.0000	0.0000	
Ethylene			500,000	TCEQ Short-Term AMCV			
Heptane	142-82-5	NR	8,300	TCEQ Short-Term AMCV	0.0000	0.0000	
Hexane	110-54-3	NR	5,400	TCEQ Short-Term AMCV	0.0002	0.0001	
sobutane	75-28-5	NR	33,000	TCEQ Short-Term AMCV	0.0001	0.0000	
sopentane	78-78-4	NR	68,000	TCEQ Short-Term AMCV	0.0001	0.0000	
soprene	78-79-5	NR	1,400	TCEQ Short-Term AMCV	0.0000	0.0000	
sopropylbenzene	98-82-8	50,000	510	TCEQ Short-Term AMCV	0.0001	0.0001	
n,p-Xylenes	179601-23-1	130,000	2,000	ATSDR Acute MRL	0.0003	0.0002	
Methylcyclohexane	108-87-2	NR	4,000	TCEQ Short-Term AMCV	0.0001	0.0000	
Methylcyclopentane	96-37-7	NR	750	TCEQ Short-Term AMCV	0.0005	0.0003	
n-Octane	111-65-9	NR	4,100	TCEQ Short-Term AMCV	0.0000	0.0000	
Vaphthalene	91-20-3	NR	95	TCEQ Short-Term AMCV	0.0005	0.0006	
lonane	111-84-2	NR	3,000	TCEQ Short-Term AMCV	0.0000	0.0000	
-Xylene	95-47-6	130,000	1,700	ATSDR Acute MRL	0.0001	0.0001	
Pentane	109-66-0	NR	68,000	TCEQ Short-Term AMCV	0.0000	0.0000	
Propane	74-98-6	5,500,000		NA	NA	NA	
Propylbenzene	103-65-1	NR	510	TCEQ Short-Term AMCV	0.0001	0.0001	
		NR	NA	NA	NA	NA	
Propylene	115-07-1						
Tetrachloroethene	127-18-4	35,000	6	ATSDR Acute MRL	0.0183	0.0070	
Toluene	108-88-3	67,000	2,000	ATSDR Acute MRL	8000.0	0.0004	
Trans-2-Butene	624-64-6	NR	15,000	TCEQ Short-Term AMCV	0.0000	0.0000	
Trans-2-Pentene	646-04-8	NR	12,000	TCEQ Short-Term AMCV	0.0000	0.0000	
Undecane	1120-21-4	NR	550	TCEQ Short-Term AMCV	0.0003	0.0002	
				Hazard Index	0.0776	0.0543	

NA = Not Available NR = According to EPA, AEGL is "Not Recommended due to insufficient data"

FIGURE 1-3 NOVEMBER 2, 2023 (Q4) - HAZARD INDEX BY AIR SAMPLING LOCATION FOR ALL PLANNED AIR SAMPLES



Hazard Index (HI) is the sum of all combined hazard quotients (HQ). According to EPA, a HI less than or equal to one (orange line) indicates that exposures are likely to be without any appreciable risk of adverse acute health effects, even for sensitive sub-populations.

3.3 Uncertainty Evaluation

Scientific uncertainty is inherent in each step of the risk assessment process because all risk assessments incorporate a variety of assumptions and professional judgments (USEPA 1989, 2004). Therefore, the acute health hazard estimates presented in this assessment are conditional estimates given a considerable number of assumptions about exposure and toxicity.

This screening-level risk assessment relied on a combination of health-protective exposure scenarios and input values (i.e., high-end exposures). This approach was selected to help risk management decision making. Because of these assumptions, the estimates of acute hazards are themselves uncertain.

This risk assessment did not address past or present health outcomes associated with current or past exposures. As such, this risk assessment cannot be used to make realistic predictions of biological effects and/or used to determine whether someone is ill (cancer or other adverse health effects) due to past or current exposures. This risk assessment was limited to inhalation exposures from outdoor exposures to *all* potential sources.

4.0 **PROGRAM CHANGES**

There were only two additional reference sample locations during the Q4, 2023 summa sampling event, compared to three additional reference sample locations, typically utilized during previous quarters. CDPHE's CAMP air quality monitoring station is permanently shut down. Therefore, a summa canister was not placed at this location to collect a sample. A new location will be established in the near future to resume sampling at the three additional reference sample locations.

Prepared by:

all Men

Riley Kloss Client Project Manager Montrose Air Quality Services

Michael H. Lumphin

Michael Lumpkin, PhD, DABT Senior Toxicologist CTEH[®], LLC

CCND Community Monitoring November 2, 2023 (Q4 2023)

APPENDIX A SAMPLE CHAIN OF CUSTODIES

1	Stan F	Air C	hain of C	Custody R	ecord	Turn	Around Ti	me (ru	sh b	y adv	/ance	ed n	otice	on	ly)					
		INT				Lab No:	1123-4	920-10	0441	10 Day:	x	5 Day:	Τ		_	Day:			-11	
Villen.	A	NAI	- Y 1	ICAL	-	Page:	1	of	1	2 Day:		1 Day:			CI	ustor	n TAT:	- 12		
							CUSTO	MER INFC	RMATION			PRC	JECT	۲ INF	ORM	ATI	ON			
						Company:	MAQ	S			Name:		Suncor							
200	ial Instanctions of 11 of					Report To:	Riley	Kloss			Number:		PROJ-022555							
pec ~	ial Instructions: 1 Hour Si 12:5 10001ed D tag. On Car	amples ひってしの	half"	on Sample	2	Email:	rklo	ss@mont	rose-env.c	om	P.O. #:		4 A		PO	0236	547			
τ.)	n tag. On Ear	nistor. E	GS 1	16123		Address:	990 V	N 43rd Ave,	Denver, CO	80211	Address:		N/A						-	
4						Phone:	303-6	570-0530			Global ID:		-		1	N/A	0.00		_	
						Fax:	N/A				Sampled By	:			MAQS	S - De	enver			
													1		Analy	sis R	eques	ted		
															T	1	Ť		Γ	
		**Canist	ter pressure	e may increase as	sample	s aro shinn	ing to a	different	alauatian											
			Туре	Equipment			ing to a	unterent		Information						2				
	Sample ID (Locati	on ID)	(I) Indoor		Size	Flow	Sample	Samp		T	Samala		List							
	oumpie in (Locali		(A) Ambient (SV) Soil Vapor	Canister ID	(1L, 3L,	Controller	Start	Start	Start	Sample End	Sample End	Vacuum End								
1			(S) Source		6L, 15L)	ID	Date	Time	("Hg)	Date	Time	("Hg)	Suncor							
-	RBC (CM)	2)	A	C70731	6	16717	11/2/23	3 6:28 A	M 25	11/2/23	7:28 AM	1	x		-	1		-	F	
2	48th & Race ((CM9)	A	C70707	6	16719	11/2/23	6:43 A	M 28	11/2/23	7:43 AM	4	x		+			-	F	
3	Focus Points	(CM6)	A	C70519	6	16720	11/2/23	3 6:46 A	M 26	11/2/23	7:50 AM	1	x	-+-	+	1			F	
1	Adams City High Sc		A	C70723	6	16725	11/2/23	3 7:25 A	M 25	11/2/23	8:25 AM	1	x	\uparrow	+	1			-	
5	Central Elementary S		A	C70497	6	16721	11/2/23	3 6:45 A	M 25	11/2/23	7:45 AM	4	x		+					
5	Rose Hill Elementary		А	C70524	6	16722	11/2/23	3 7:49 A	M 25	11/2/23	8:49 AM	1	x	-	-		200 - 2002		F	
7	Kearney Middle Sc	hool (CM7)	А	C70570	6	16728	11/2/23	3 7:00 A	M 25	11/2/23	8:00 AM	3	×	Sec. 14	all all states	1 40	101 2		F	
8	Alsup Elementary Sc	hool (CM10)	А	C70544	6	16724	11/2/23	3 7:23 A	M 25	11/2/23	8:23 AM	2	x		+	1				
9	Adams City Middle S	School (CM4)	A	C70518	6	16726	11/2/23	3 7:12 A	M 26	11/2/23	8:12 AM	2	x	-	24	ŧ ,	2	°C	-	
0	Monroe Street	: (CM8)	А	C70562	6	16729	11/2/23	3 7:05 A	M 25	11/2/23	8:02 AM	1	x	ť	-	F		u	1	
.1	Brighton Fire Depar	rment (BFD)	A	C70545	6	16727	11/2/23	3 7:00 A	M 25	11/2/23	8:00 AM	1	x		-	1	+	G	-	
2	E470/I25 (JL		A	C70500	6	16723	11/2/23	6:33 A	M 26	11/2/23	7:33 AM	5	x		-	+		Cl	ř	
.3	Denver CDPHE	(CAMP)	N/A	N/A	N/A	N/A	N/A	N/A	N/A	N/A	N/A	N/A		-	+	+	+	+	-	
			Signature	2		Print I	Name			Company /			Date / Time					-		
1	linquished By:		Riley Klo			Riley	Kloss		MAQS /	Client Proj	ect Manage	er		_	1/2/2	-		,	_	
the same	ceived By:	Celyal	Sulo	e l	E	lijah .	Sula	\		14)74/			1/1	012	A		:57			
	linquished By:	0				0			Letter.				, ru	10				-		
	ceived By:										- 14.4									
-	linquished By:																	_	-	
Re	ceived By:								-								1 and the			

CCND Community Monitoring November 2, 2023 (Q4 2023)

APPENDIX B AIR SAMPLING RESULTS AND SCREENING RISK ASSESSMENT

Air Monitoring Network Summa Canister Results

										toring Sites 2/23					Referen	
			e Reference		CM1 - Rose	CM2 - Suncor RBC	CM3 - Adams High School	CM4 - Adams Middle	CM5 - Central	CM6 - Focus	CM7 - Kearney	CM8 - Monroe	CM9 - 48th and Race	CM10 - Alsup Elementary	BFD- Brighton	JUNC- E470/125
	Cas No.	(ppb)	Level (ppb)		0.002/11	0.070(1)	0.002(1)	School	0.00(1)	0.050(1)	0.004(1)	0.53	0.1.(1)	School	0.004(1)	0.001(1)
	106-98-9	NR	27,000	TCEQ Short-Term AMCV	(L) 200.0 < 0.039	0.072 (J) < 0.039		0.19 (J) < 0.039	0.09 (J) < 0.043	0.058 (J) < 0.037	0.094 (J) < 0.04	0.53	0.1 (J) < 0.04	0.28 (J) < 0.04	0.064 (J) < 0.037	0.091 (J) < 0.046
	592-41-6 109-67-1	NR	500 12,000	TCEQ Short-Term AMCV TCEQ Short-Term AMCV	< 0.039	0.039 (J)		0.1 (J)	0.045 0.077 (J)		< 0.04	0.31 (J)	< 0.042	0.16 (J)	0.068 (J)	< 0.048
zono	526-73-8	140,000	3,000	TCEQ Short-Term AMCV	< 0.041	< 0.037		0.11 (J)	< 0.041	< 0.035	< 0.038	< 0.035	< 0.038	0.22 (J)	< 0.035	< 0.043
	95-63-6	140,000	3,000	TCEQ Short-Term AMCV	(L) EP0.0			0.13 (J)	0.15 (J)	(L) 880.0	0.075 (J)	0.19 (J)	(L) 880.0	0.21 (J)	0.14 (J)	(L) 860.0
	106-99-0		298	OEHHA Acute REL	(L) 800.0	0.033 (J)		0.1 (J)	(L) 980.0	0.082 (J)	0.071 (J)	0.22 (J)	0.11 (J)	0.25 (J)	0.071 (J)	0.085 (J)
13	141-93-5	NR	450	TCEQ Short-Term AMCV	< 0.035	< 0.036		< 0.035	< 0.04	0.073 (J)	< 0.037	< 0.034	< 0.037	0.18 (J)	0.87	< 0.042
zene	108-67-8	140,000	3,000	TCFQ Short-Term AMCV	0.039 (J)	< 0.032	< 0.032	0.04 (J)	0.037 (J)	< 0.031	< 0.033	0.071 (J)	< 0.033	0.069 (J)	0.04 (1)	< 0.038
9	105-05-5	NR	450	TCEQ Short-Term AMCV	< 0.039	< 0.039	< 0.039	0.1 (J)	< 0.043	< 0.037	< 0.04	< 0.037	< 0.04	0.24 (J)	0.072 (J)	< 0.046
	611-14-3		250	TCEQ Short-Term AMCV	< 0.038			< 0.038	< 0.043		< 0.04	< 0.037	< 0.039	0.18 (J)	< 0.037	< 0.045
	592-27-8	NR	4,100	TCEQ Short-Term AMCV	< 0.04			0.085 (J)	0.11 (J)	< 0.038	< 0.041	0.13 (J)	< 0.041	0.15 (J)	0.076 (J)	< 0.047
	591-76-4	NR	8,300	TCEQ Short-Term AMCV	(L) 60'0			0.28 (J)	0.27 (J)	0.14 (J)	(J) 0.089 (J)	0.46	< 0.042	0.43	0.22 (J)	0.14 (J)
	107-83-5	NR	5,400	TCEQ Short-Term AMCV	(L) E.O			0.75	0.77		0.32 (J)	2.3	0.26 (J)	1.2	0.65	(L) 92.0
2	75-83-2	NR	5,400	TCEQ Short-Term AMCV	0.072 (J)			(J) 080.0	0.094 (J)	< 0.038	< 0.041	0.25 (J)	< 0.041	0.14 (J)	0.081 (J)	< 0.047
tane	540-84-1	NR	4,100	TCEQ Short-Term AMCV	0.31 (J)			0.2 (J)	0.15 (J)	0.15 (J)	0.12 (J)	0.32	0.11 (J) < 0.041	0.27 (J)	0.19 (J)	0.13 (J)
e ne	79-29-8 565-59-3		5,400 8,300	TCEQ Short-Term AMCV TCEQ Short-Term AMCV	< 0.04 0.083 (J)			0.16 (J) 0.15 (J)	0.15 (J) 0.15 (J)	< 0.038 0.074 (J)	< 0.041 < 0.04	0.37 0.26 (J)	< 0.041	0.25 (J) 0.21 (J)	0.13 (J) 0.13 (J)	< 0.047 0.08 (J)
tane	565-75-3	NR	4,100	TCEQ Short-Term AMCV	< 0.04			< 0.04	< 0.044	< 0.038	< 0.041	0.078 (J)	< 0.041	0.074 (J)	< 0.038	< 0.047
ne	108-08-7	NR	8,300	TCEQ Short-Term AMCV	< 0.039			0.17 (J)	< 0.044		< 0.041	0.23 (J)	0.16 (J)	0.24 (J)	0.16 (J)	0.26 (J)
	620-14-4		250	TCEQ Short-Term AMCV	< 0.038			< 0.038	0.063 (J)	< 0.037	< 0.04	0.07 (J)	< 0.039	0.19 (J)	< 0.037	< 0.045
	589-81-1	NR	4,100	TCEQ Short-Term AMCV	< 0.039	0.083 (J)		0.073 (J)	(L) e0.0	0.096 (J)	0.095 (J)	0.12 (J)	0.092 (J)	0.13 (J)	0.052 (J)	0.12 (J)
	589-34-4	NR	8,300	TCEQ Short-Term AMCV	0.15 (J)	1		0.35 (J)	0.33 (J)	0.19 (J)	0.21 (J)	0.52	0.18 (J)	0.48	0.34 (J)	0.24 (J)
	96-14-0	NR	5,400	TCEQ Short-Term AMCV	0.22 (J)			0.48	0.5		0.22 (J)	1.4	0.18 (J)	0.76	0.39	0.22 (J)
	622-96-8	NR	250	TCEQ Short-Term AMCV	< 0.048			< 0.048	< 0.053	< 0.046	< 0.05	0.063 (J)	< 0.049	(L) \0.0	0.051(J)	< 0.056
	74-86-2	NR	25,000	TCEQ Short-Term AMCV	1.4	1.2	1.2	1.4	1.2	1.3	1	1.3	1.4	2.4	1.6	1.1
	71-43-2	52,000	9	ATSDR Acute MRL	0.36			0.59	0.51		0.31 (J)	0.87	0.37	0.84	0.47	0.39 (J)
	106-97-8	5,500,000		TCEQ Short-Term AMCV	1.3			11	3.9		1.5	29	1.3	18	5.2	2.2
	75-15-0	13,000	1,990	OEHHA Acute REL	< 0.03			0.041 (J)	< 0.033		< 0.031	0.11 (J)	< 0.031	0.097 (J)	< 0.029	< 0.035
	590-18-1	NR	15,000	TCEQ Short-Term AMCV	< 0.04			0.24 (J)	0.11 (J)		< 0.042	1	< 0.041	0.58	0.074 (J)	< 0.047
		NR	12,000	TCEQ Short Term AMCV	< 0.037			0.051 (J)	0.058 (J)		< 0.039	0.32 (J)	< 0.038	0.12 (J) 0.47	< 0.036	< 0.044
	110-82-7 287-92-3	NR	1,000 5,900	TCEQ Short-Term AMCV TCEQ Short-Term AMCV	0.075 (J) < 0.037	0.12 (J) < 0.038		0.24 (J) 0.22 (J)	0.2 (J) < 0.042	0.11 (J) < 0.036	0.084 (J) < 0.039	0.68	0.091 (J) < 0.039	0.29 (J)	0.19 (J) < 0.036	0.12 (J) < 0.044
	124-18-5	NR	1,000	TCEQ Short-Term AMCV	< 0.039			0.064 (J)	< 0.042		0.068 (J)	0.068 (J)	< 0.04	0.13 (J)	0.054 (J)	< 0.044
	112-40-3		1,720	CDPHF Acute	< 0.037			0.14 (J)	< 0.042	< 0.036	< 0.039	< 0.036	< 0.039	0.39	0.12(J)	< 0.040
	74-84-0	NR	NA	NA		21		29						27	27	
	100-41-4	33,000	5,000	ATSDR Acute MRL	0.099 (J)		0.1(J)	0.15 (J)	0.16 (J)	0.11 (J)	0.085 (J)	0.21 (J)	0.092 (J)	0.24 (J)	0.2 (J)	0.1 (J)
	74-85-1	NR	500,000	TCEQ Short-Term AMCV	3			3.3	2.8		2.3	3.4	2.5	4.5	2.8	2.3
	142-82-5	NR	8,300	TCEQ Short-Term AMCV	0.14 (J)			0.33 (J)	0.35 (J)		0.29 (J)	0.56	0.13(J)	0.55	0.33	0.21 (J)
	110-54-3	NR	5,400	TCEQ Short-Term AMCV	0.68			0.95	1	0.45	0.69	2.4	0.39	1.6	0.94	0.52
	75-28-5	NR	33,000	TCEQ Short-Term AMCV	0.62			3.9	1.6		0.65	13	0.68	6.6	2.3	0.87
	78-78-4	NR	68,000	TCEQ Short-Term AMCV	0.92			4.2	2.8		0.89	15	0.81	6.3	4	1.2
	78-79-5	NR	1,400	TCEQ Short-Term AMCV	< 0.04			< 0.04	< 0.045		< 0.041	0.06 (J)	< 0.041	0.052 (J)	< 0.038	< 0.047
	98-82-8	50,000	510	TCEQ Short-Term AMCV	< 0.03			< 0.03	< 0.033	< 0.029	< 0.031	< 0.029	< 0.031	< 0.031	< 0.029	< 0.035
	108-38-3		2,000	ATSDR Acute MRL	0.32 (J)			0.44 (J)	0.54 (J)		0.25 (J)	0.71	0.27 (J)	0.77	0.53 (J)	0.32 (J)
0	108-87-2		4,000	TCEQ Short-Term AMCV	0.071 (J)			0.18 (J)	0.21 (J)	0.081 (J)	0.12 (J)	0.37 (J)	< 0.041	0.35 (J)	0.2 (J)	0.11 (J)
e	96-37-7 111-65-9	NR	750 4,100	TCEQ Short-Term AMCV TCEQ Short-Term AMCV	0.21 (J) < 0.039			0.4 0.096 (J)	0.43 (J) 0.11 (J)	0.2 (J) 0.06 (J)	0.2 (J) 0.13 (J)	0.16 (J)	0.17 (J) < 0.04	0.64 0.18 (J)	0.38 0.094 (J)	0.23 (J) < 0.046
	91-20-3	NR	95	TCEQ Short-Term AMCV	< 0.035			< 0.05	< 0.055	< 0.048	< 0.051	< 0.047	< 0.051	< 0.05	< 0.048	< 0.058
	111-84-2		3,000	TCEQ Short-Term AMCV	< 0.039			< 0.039	0.071 (J)		0.086 (J)	0.1 (J)	< 0.04	0.16 (J)	0.072 (J)	< 0.038
	95-47-6		1,700	ATSDR Acute MRL	0.11 (J)			0.17 (J)	0.2 (J)		0.094 (J)	0.24 (J)			0.21 (J)	0.12 (J)
	109-66-0		68,000	TCEQ Short-Term AMCV	0.78			2.8			1	8.5		4.3	2.1	1
		5,500,000		NA	3.3			12	4.3		6.9	6.2	2.5	36	7.7	3.9
	103-65-1		510	TCEQ Short-Term AMCV	< 0.031			0.032 (J)	< 0.034	< 0.03	< 0.032	0.043 (J)	< 0.032	0.045 (J)	0.038 (J)	< 0.036
	115-07-1		NA	NA				0.7				0.99		1.4	0.47	
	127-18-4		6	ATSDR Acute MRL	0.37			0.039 (J)	< 0.039		0.039 (J)	< 0.034		< 0.036	0.11 (J)	< 0.042
	108-88-3		2,000	ATSDR Acute MRL	0.94			1.2			0.88	1.7		1.7	1.6	0.84
	624-64-6		15,000	TCEQ Short-Term AMCV	< 0.038			0.32 (J)			< 0.039	1.2		0.84	0.072 (J)	< 0.045
	646-04-8		12,000	TCEQ Short-Term AMCV	0.046 (J)			0.1 (J)	0.1 (J)		< 0.048	0.63		0.22 (J)	0.091 (J)	
	1120-21-4	NR	550	TCEQ Short-Term AMCV	0.071(J)	< 0.039	0.051 (J)	0.083 (J)	0.078 (J)	0.067 (J)	0.053 (J)	0.066 (J)	0.057 (J)	0.22 (J)	0.15 (J)	0.094 (J)

ections are reported as less than ("<") the MDL.

reported to the right of corresponding detections (in parentheses).

estimated value when the concentration is below the reporting limit but above the method detection limit.

ntamination was found in associated laboratory method blank.

igh responses observed in the lab calibration sample; less than reporting limit.

Screening Legend

Detection (No Screening
 Detection < Screening V
 Non-Detection < Screen

CCND Community Monitoring November 2, 2023 (Q4 2023)

THIS IS THE LAST PAGE OF THIS DOCUMENT